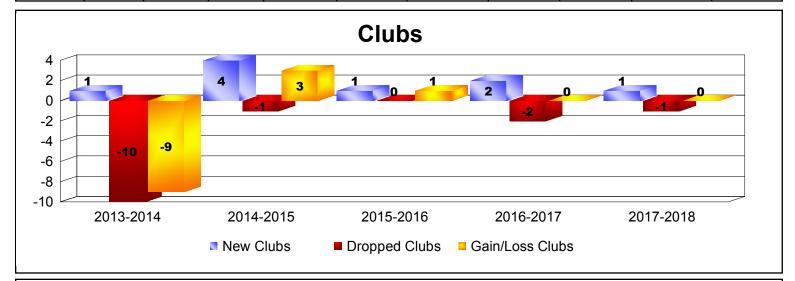
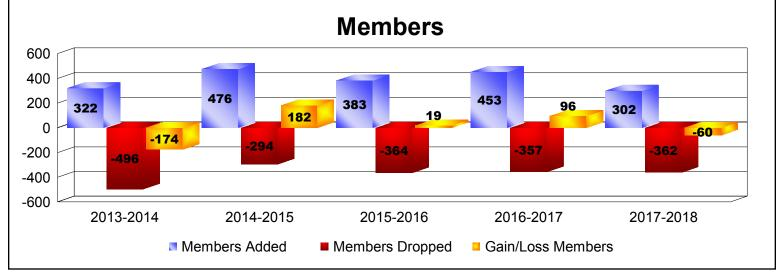
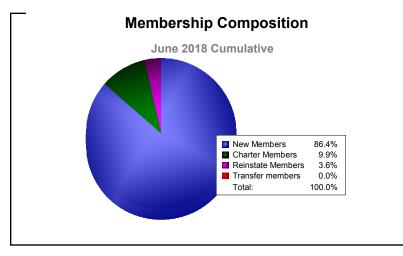
District 354 H

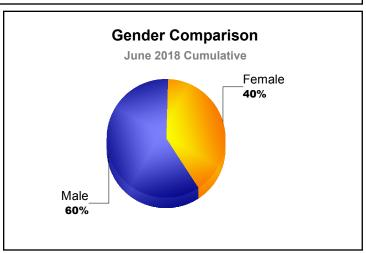
As of June 2018 Cumulative

Year	New Clubs	Dropped Clubs	Gain/ Loss Clubs	New Members	Charter Members	Reinstate Members	Transfer Members	Total Member Added	Total Members Dropped	Gain/ Loss Members
2013-2014	1	-10	-9	240	28	49	5	322	-496	-174
2014-2015	4	-1	3	281	119	72	4	476	-294	182
2015-2016	1	0	1	346	32	5	0	383	-364	19
2016-2017	2	-2	0	378	62	11	2	453	-357	96
2017-2018	1	-1	0	261	30	11	0	302	-362	-60
Average	2	-3	-1	301	54	30	2	387	-375	13









MBR0065 Page 1 of 1 8/27/2018 9:24:00AM